SOAP I: Intro and Message Formats

Marlon Pierce, Bryan Carpenter, Geoffrey Fox Community Grids Lab Indiana University

> <u>mpierce@cs.indiana.edu</u> http://www.grid2004.org/spring2004

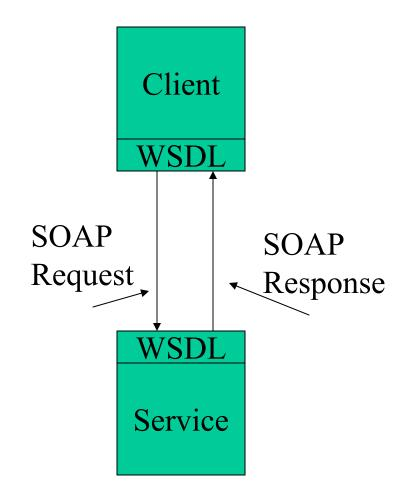
SOAP Primary References

- SOAP is defined by a number of links
 <u>http://www.w3.org/TR/soap/</u>
- See primarily the "Primer" and "Messaging Framework" links.
- The actual SOAP schema is available from http://www.w3.org/2003/05/soap-envelope/

– It is pretty small, as these things go.

SOAP and Web Services

- Our previous lectures have looked at WSDL
 - Defines the interfaces for remote services.
 - Provides guidelines for constructing clients to the service.
 - Tells the client how to communicate with the service.
- The actual communications are encoded with SOAP.
 - Transported by HTTP



Defining SOAP Messages

- Given what you have learned about WSDL, imagine it is your job to design the message interchange layer.
 - What are the requirements?
- Note SOAP actually predates WSDL, so this is in reverse order.

Web Service Messaging Infrastructure Requirements?

- Define a message format
 - Define a messaging XML schema
 - Allow the message to contain arbitrary XML from other schemas.
- Keep It Simple
 - Messages may require advanced features like security, reliability, conversational state, etc.
 - KISS, so don't design these but do design a place where this sort of advanced information can go.
- Tell the message originator is something goes wrong.
- Define data encodings
 - That is, you need to tell the message recipient the types of each piece of data.
- Define some RPC conventions that match WSDL
 - Your service will need to process the message, so you need to provide some simple conventions for matching the message content to the WSDL service.
- Decide how to transport the message.
 - Generalize it, since messages may pass through many entities.
- Decide what to do about non-XML payloads (movies, images, arbitrary documents).

SOAP Lecture Parts

- SOAP Messages:
 - Headers and body elements with examples.
- SOAP Encoding:
 - Rules for encoding data.
 - Focus on SOAP for RPC
- SOAP Routing and Processing
- SOAP Over HTTP:
 - How SOAP gets sent over the wire.

SOAP Messaging

SOAP Basics

- SOAP is often thought of as a protocol extension for doing Remote Procedure Calls (RPC) over HTTP.
 - This is how we will use it.
- This is not completely accurate: SOAP is an XML message format for exchanging structured, typed data.
 - It may be used for RPC in client-server applications
 - May be used to send XML documents
 - Also suitable for messaging systems (like JMS) that follow one-tomany (or publish-subscribe) models.
- SOAP is not a transport protocol. You must attach your message to a transport mechanism like HTTP.

What Does SOAP Look Like?

- The next two slides shows examples of SOAP message.
 - It's just XML
- First slide is an example message that might be sent from a client to the echo service.
- Second slide is an example response.

– I have highlighted the actual message payload.

SOAP Request

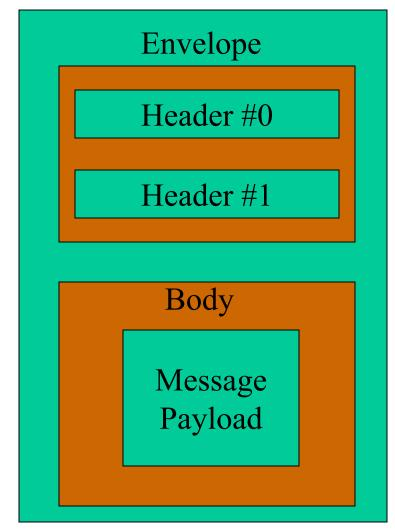
```
<?xml version='1.0' ?>
<soapenv:Envelope
  xmlns:soapenv="http://schemas.xmlsoap.org/soap/envelope/"
  xmlns:xsd=http://www.w3.org/2001/XMLSchema
  xmlns:xsi="http://www.w3.org/2001/XMLSchema-instance">
 <soapenv:Body>
  <ns1:echo
       soapenv:encodingStyle="http://schemas.xmlsoap.org/soap/encoding/"
       xmlns:ns1="http://.../axis/services/EchoService">
      <in0 xsi:type="xsd:string">Hello World</in0>
  </ns1:echo>
 </soapenv:Body>
</soapenv:Envelope>
```

SOAP Response

```
<?xml version='1.0' ?>
<soapenv:Envelope
        xmlns:soapenv=http://schemas.xmlsoap.org/soap/envelope/
        xmlns:xsd=http://www.w3.org/2001/XMLSchema
        xmlns:xsi="http://www.w3.org/2001/XMLSchema-instance">
  <soapenv:Body>
   <ns1:echoResponse
      soapenv:encodingStyle=http://schemas.xmlsoap.org/soap/encoding/
      xmlns:ns1="http://../axis/services/echoService">
     <echoReturn xsi:type="String">Hello World</echoReturn>
  </ns1:echoResponse>
 </soapenv:Body>
</soapenv:Envelope>
```

SOAP Structure

- SOAP structure is very simple.
 - 0 or more headers elements
 - 1 body element
 - Envelop that wraps it all.
- Body contains XML payload.
- Headers are structured the same way.
 - Can contain additional payloads of "metadata"
 - Security information, quality of service, etc.



SOAP Schema Notes

- All of this is expressed formally in the SOAP schema.
- XML on the right is taken directly from the SOAP schema.
- This just encodes the previously stated rules.
- Also, note that the SOAP envelope can contain other attributes.
 - <anyAttribute> tag is the wildcard

<xs:complexType name="Envelope"> <xs:sequence> <xs:element ref="tns:Header" minOccurs="0" /> <xs:element ref="tns:Body" minOccurs="1" /> </xs:sequence> <xs:anyAttribute namespace="##other" processContents="lax" /> </xs:complexType>

Options on <**xsd:any**/> (From DBC's Schema Lectures)

- The **<xsd:any/>** element takes the usual optional **maxOccurs**, **minOccurs** attributes.
- Allows a **namespace** attribute taking one of the values:
 - ##any (the default),
 - ##other (any namespace except the target namespace),
 - List of namespace names, optionally including either
 ##targetNamespace or ##local.

Controls what elements the wildcard matches, according to namespace.

• It also allows a **processContents** attribute taking one of the values **strict**, **skip**, **lax** (default **strict**), controlling the extent to which the contents of the matched element are validated.

Lax

- "If the item, or any items among its children if it's an element information item, has a uniquely determined declaration available, it must be •valid• with respect to that definition."
- That is, •validate• where you can, don't worry when you can't.

SOAP Envelop

- The envelop is the root container of the SOAP message.
- Things to put in the envelop:
 - Namespaces you will need.
 - http://schemas.xmlsoap.org/soap/envelope is required, so that the recipient knows it has gotten a SOAP message.
 - Others as necessary
 - Encoding rules (optional)
 - Specific rules for deserializing the encoded SOAP data.
 - More later on this.
- Header and body elements.
 - Headers are optional, body is mandatory.
 - Headers come first in the message, but we will look at the body first.

SOAP Headers

- SOAP Body elements contain the primary message contents.
- Headers are really just extension points where you can include elements from other namespaces.
 - i.e., headers can contain arbitrary XML.
- Headers may be processed independently of the body.
- Headers may optionally define encodingStyle.
- Headers may optionally have a "role" attribute
- Header entries may optionally have a "mustUnderstand" attribute.
 - mustUnderstand=1 means the message recipient must process the header element.
 - If mustUnderstand=0 or is missing, the header element is optional.

Header Definition From SOAP Schema

<xs:element name="Header" type="tns:Header" />

<xs:complexType name="Header">

<xs:annotation>

<xs:documentation>Elements replacing the wildcard MUST be namespace qualified, but can be in the

```
targetNamespace</xs:documentation>
```

</xs:annotation>

<xs:sequence>

```
<xs:any namespace="##any" processContents="lax"
minOccurs="0" maxOccurs="unbounded" />
```

</xs:sequence>

```
<xs:anyAttribute namespace="##other" processContents="lax" /> </xs:complexType>
```

Example Uses of Headers

- Security: WS-Security and SAML place additional security information (like digital signatures and public keys) in the header.
- Quality of Service: SOAP headers can be used if we want to negotiate particular qualities of service such as reliable message delivery and transactions.
 - We will look at reliable messaging in detail in a future lecture.
- Session State Support: Many services require several steps and so will require maintenance of session state.
 - Equivalent to cookies in HTTP.
 - Put session identifier in the header.

Example Header from SOAP Primer

```
<?xml version='1.0' ?>
```

```
<env:Envelope xmlns:env="http://www.w3.org/2003/05/soap-envelope">
  <env:Header>
```

```
<m:reservation xmlns:m="..."
```

env:role="http://www.w3.org/2003/05/soap-envelope/role/next" env:mustUnderstand="true">

```
<m:reference>uuid:093a2da1-q345-739r-ba5d-pqff98fe8j7d
```

</m:reference>

```
<m:dateAndTime>2001-11-29T13:20:00.000-05:00
```

```
</m:dateAndTime>
```

</m:reservation>

```
<n:passenger xmlns:n="..."
```

```
env:role="http://www.w3.org/2003/05/soap-envelope/role/next"
env:mustUnderstand="true">
```

```
<n:name>Åke Jógvan Øyvind</n:name>
```

```
</n:passenger>
```

```
</env:Header>
```

Explanation of Header Example

- In this particular case, we may imagine an ongoing transaction for making an airline reservation.
 - Involves several steps and messages, so client must remind the server of this state information when sending a message.
 - The actual header content all comes from other namespaces.
- The role and mustUnderstand attributes are from SOAP.

Header Processing

- SOAP messages are allowed to pass through many intermediaries before reaching their destination.
 - Intermediary=some unspecified routing application.
 - The final destination processes the body of the message.
- Headers are allowed to be processed independently of the body.
 - May be processed by intermediaries.
- This allows an intermediary application to determine if it can process the body, provide the required security, session, or reliability requirements, etc.

Header Roles

- SOAP nodes may be assigned role designations.
- SOAP headers then specify which role or roles should process.
- Standard SOAP roles:
 - None: SOAP nodes MUST NOT act in this role.
 - Next: Each SOAP intermediary and the ultimate SOAP receiver MUST act in this role.
 - UltimateReceiver: The ultimate receiver MUST act in this role.
- In our example, all nodes must process the header entries.

SOAP Body

- Body entries are really just placeholders for XML from some other namespace.
- The body contains the XML message that you are transmitting.
- It may also define encodingStyle, just as the envelop.
- The message format is not specified by SOAP.
 - The <Body></Body> tag pairs are just a way to notify the recipient that the actual XML message is contained therein.
 - The recipient decides what to do with the message.

SOAP Body Element Definition

<xs:element name="**Body**" type="**tns:Body**" /> <xs:complexType name="**Body**">

<xs:sequence>

<xs:any namespace="##any"

processContents="lax" minOccurs="0" maxOccurs="unbounded" />

</xs:sequence>

<xs:anyAttribute namespace="##other" processContents="lax" />

</xs:complexType>

SOAP Body Example

```
<soapenv:Body>
<ns1:echo soapenv:encodingStyle=
"http://schemas.xmlsoap.org/soap/encoding/"
xmlns:ns1=
"http://.../axis/services/EchoService">
<in0 xsi:type="xsd:string">Hello
World</in0>
</ns1:echo>
</soapenv:Body.
```

Example SOAP Body Details

- The <Body> tag is extended to include elements defined in our Echo Service WSDL schema.
- This particular style is called RPC.
 - Maps WSDL bindings to SOAP body elements.
 - Guidelines will be given in next lecture.
- xsi-type is used to specify that the <in0> element takes a string value.
 - This is data encoding
 - Data encoding rules will also be examined in next lectures.

When Things Go Wrong

٠

- One of the precepts of distributed computing is that things will go wrong in any operational system.
 - Servers will fail, networks will go down, services will change or go away.
- Need a way to communicate failures back to message originators.
 - Consider HTTP faults
- SOAP Provides its own fault communication mechanism.
- These may be in addition to HTTP errors when we use SOAP over HTTP.
- HTTP Error Messages 403 Forbidden 404 Not Found 405 Method Not Allowed 406 Not Acceptable 407 Proxy Authentication Required 408 Request Time-Out 409 Conflict 410 Gone 411 Length Required 412 Precondition Failed 413 Request Entity Too Large 414 Request-URL Too Large 415 Unsupported Media Type 500 Server Error 501 Not Implemented 502 Bad Gateway 503 Out of Resources 504 Gateway Time-Out 505 HTTP Version not supported

SOAP Fault Scenarios

- HTTP errors will take precedence.
 - Involve message transmission problems.
- SOAP errors occur during the processing of the message.
 - HTTP 500 Internal Server Error
- Faults can occur when
 - You sent an improperly formatted message that the service can't process (an integer instead of a string, for example).
 - There is a SOAP version mismatch
 - You sent SOAP 1.2 and I understand SOAP 1.0
 - You have a "must understand" header that can't be understood.
 - You failed to meet some required quality of service specified by a header.

Sample SOAP Fault From SOAP Primer

<env:Body> <env:Fault> <env:Code> <env:Value>env:Sender</env:Value> <env:Subcode> <env:Value>rpc:BadArguments</env:Value> </env:Subcode> </env:Code> <env:Reason> <env:Text xml:lang="en-US">Processing error</env:Text> </env:Reason> <env:Detail> <e:myFaultDetails> ...</e:myFaultDetails> </env:Detail> </env:Fault> </env:Body>

Fault Structure from SOAP Schema

- Fault messages are included in the <body>.
- <Code> and
 <Reason> are
 required.
- <Node>,<Role>, and <Detail> are optional.

<xs:element name="Fault" type="tns:Fault"</pre> /> <xs:complexType name="Fault"
final="extension"> <xs:sequence> <xs:element name="Code" type="tns:faultcode" /> <xs:element name="Reason" type="tns:faultreason" /> <xs:element name="Node" type="xs:anyURI" minOccurs="0" /> <xs:element name="Role" type="xs:anyURI" minOccurs="0" /> <xs:element name="Detail" type="tns:detail" minOccurs="0" /> </xs:sequence> </xs:complexType>

SOAP Fault Codes

- These are one of the required subelements of Faults.
- They must contain one of the standard fault code enumerations (next slide).
- They may also contain subcodes.
 - For more detailed error messages.

<xs:complexType name="faultcode"> <xs:sequence> <xs:element name="Value" type="tns:faultcodeEnum" /> <xs:element name="Subcode" type="tns:subcode" minOccurs="0" /> </xs:sequence> </xs:complexType>

Enumerating Faults

- Fault codes must contain one of the standard fault messages.
- DataEncodingUnknown: you sent data encoded in some format that I don't understand.
- MustUnderstand: I don't support this header.
- Receiver: message was correct, but receiver could not process for some reason.
- Sender: message was incorrectly formatted, or lacked required additional information
 - Couldn't authenticate you
- VersionMismatch: I don't support your version of SOAP.

<xs:simpleType name="faultcodeEnum"> <xs:restriction base="xs:QName"> <xs:restriction base="xs:QName"> <xs:enumeration value="tns:DataEncodingUnkno wn" /> <xs:enumeration value="tns:MustUnderstand" /> <xs:enumeration value="tns:Receiver" /> <xs:enumeration value="tns:Sender" /> <xs:enumeration value="tns:VersionMismatch" /> </xs:restriction> </xs:simpleType>

Fault Subcodes

- Fault codes may contain subcodes that refine the message.
- Unlike Codes, subcodes don't have standard values.
 - Instead, they can take any QName value.
 - This is an extensibility mechanism.
- Subcodes may contain other subcodes.

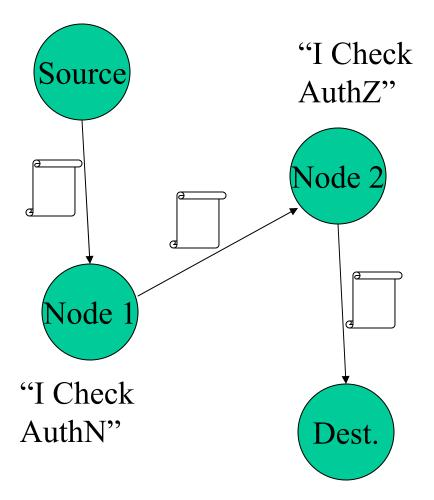
<env:Code> <env:Value>env:Sender </env:Value> <env:Subcode> <env:Value>rpc:Bad Arguments </env:Value> </env:Value> </env:Subcode>

Fault Reasons

- This is intended to provide human readable reasons for the fault.
- The reason is just a simple string determined by the implementer.
 - For Axis, this is the Java exception name.
 - At least, for my version of Axis.
- We must also provide at least one language.

Optional Fault Elements

- Code and Reason are required.
- Node, Role, and Detail are optional
- Node and Role are used in SOAP processing steps that we have lightly covered.
 - SOAP messages may go through several intermediaries.
- Nodes and roles are needed in case a fault occurs in an intermediary.
 - Return the URI of the node and role
- Details will be described.



Fault Detail

- A fault detail is just an extension element.
 - Carries application specific information
- It can contain any number of elements of any type.
- This is intended for the SOAP implementer to put in specific information.
 - You can define your own SOAP fault detail schemas specific to your application.
- Axis, for example, includes Java exception stack traces.

<xs:complexType name="detail">
<xs:complexType name="detail">
<xs:sequence>
<xs:any namespace="##any"
processContents="lax"
minOccurs="0"
maxOccurs="unbounded" />
</xs:sequence>
<xs:anyAttribute
namespace="##other"
processContents="lax" />
</xs:complexType>

Next Time

- This lecture has examined the basic SOAP message format.
- We have not described the following:
 - The rules for encoding transmitted data
 - Specifically, how do I encode XML for RPC?
 - How does this connect to WSDL?
 - The rules for transmitting messages.
- I also want to give a specific example of extending SOAP to support reliable messaging.